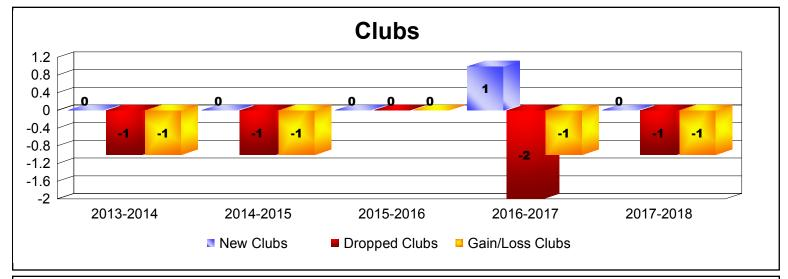
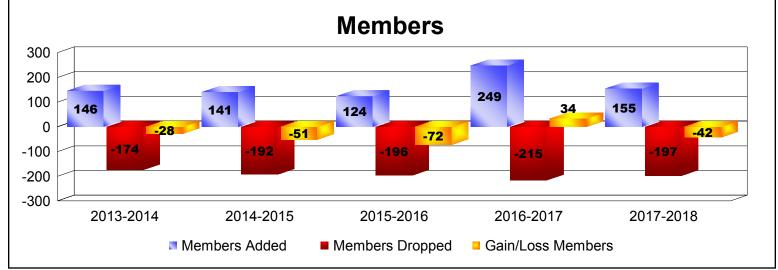
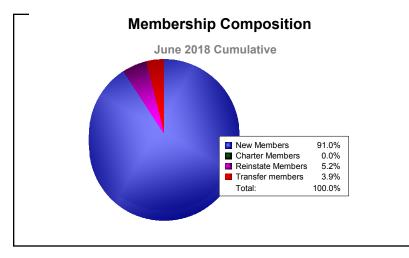
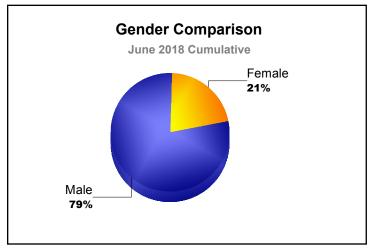
District 27 B1 As of June 2018 Cumulative

Year	New Clubs	Dropped Clubs	Gain/ Loss Clubs	New Members	Charter Members	Reinstate Members	Transfer Members	Total Member Added	Total Members Dropped	Gain/ Loss Members
2013-2014	0	-1	-1	140	0	4	2	146	-174	-28
2014-2015	0	-1	-1	131	0	5	5	141	-192	-51
2015-2016	0	0	0	107	0	10	7	124	-196	-72
2016-2017	1	-2	-1	206	22	8	13	249	-215	34
2017-2018	0	-1	-1	141	0	8	6	155	-197	-42
Average	0	-1	-1	145	4	7	7	163	-195	-32









MBR0065 Page 1 of 1 8/27/2018 9:21:25AM